

Official Basketball Box Score - Final UC San Diego at Chicago State

03/23/24 Ocean Center, Daytona Beach, FL 2024 Ro CBI Round 1 Game 2 Game Time: 3:30 PM Game Duration: 1:59

Officials:

UC San Diego - 75 Record: 21-12

				FG	3P	FT	Re	Rebounds		Fouls		TD	46	то	CT	Blo	cks	+/-
NO.	Name		Min	M-A	M-A	M-A	OR	DR	TOT	PF	FD	IF	AS	10	31	BS	BA	- /-
12	Aniwaniwa Tait-Jones	F	30:59	7-14	1-1	2-4	3	3	6	2	7	17	1	2	0	0	1	-3
33	J'Raan Brooks	F.	22:03	2-2	0-0	0-1	0	1	1	1	2	4	0	1	0	0	0	-9
35	Francis Nwaokorie	F	30:05	3-6	1-2	2-4	2	4	6	3	2	9	3	2	1	0	1	2
4	Bryce Pope	G	36:55	6-15	4-8	0-2	0	3	3	0	2	16	3	3	2	1	1	-1
10	Hayden Gray	G	32:24	3-5	0-0	2-2	3	6	9	4	1	8	6	2	1	0	0	-1
13	Tyler McGhie		32:37	5-11	4-7	3-3	0	3	3	2	3	17	1	0	0	1	0	1
25	Emmanuel Tshimanga		11:47	2-2	0-0	0-2	1	2	3	4	2	4	0	1	0	0	0	2
0	Camden McCormick		03:10	0-1	0-1	0-0	0	0	0	1	0	0	0	0	0	0	0	-1
Tea	n						3	0	3			0		0				
Tota	als			28-56	10-19	9-18	12	22	34	17	19	75	14	11	4	2	3	-2

01 41		
Shootir	ng By Po	eriod
1 st FG%	14-27	51.9%
3PT%	5-8	62.5%
FT%	5-7	71.4%
2 nd FG%	14-29	48.3%
3PT%	5-11	45.5%
FT%	4-11	36.4%
GMFG%	28-56	50.0%
3PT%	10-19	52.6%
FT%	9-18	50.0%

Dead Ball Rebounds: 4, 0

Technical Fouls: NONE

Chicago State - 77 Record: 13-18

				FG	3P	FT	Re	bou	ınds	Fo	uls	TD	AC	то	СТ	Blo	cks	1/
NO.	NO. Name		Min	M-A	M-A	M-A	OR	DR	TOT	PF	FD	IF	AS	10	31	BS	BA	+/-
15	Noble Crawford	F	28:01	4-8	2-6	3-6	2	3	5	4	4	13	1	3	3	1	1	0
22	Cameron Jernigan	F	20:48	0-0	0-0	0-0	2	5	7	3	0	0	0	0	2	2	0	9
1	Wesley Cardet	G	39:42	11-23	2-10	6-7	1	2	3	0	6	30	4	0	1	0	1	3
12	Brent Davis	G	25:48	3-6	2-4	2-2	1	0	1	3	2	10	2	2	1	0	0	5
24	Jahsean Corbett	G	40:00	8-12	4-6	2-2	1	8	9	3	2	22	2	1	0	0	0	2
2	Deshawn Jean-Charles		21:16	0-5	0-2	0-0	1	2	3	3	1	0	1	1	1	0	0	3
10	A.J. Neal		20:33	0-3	0-2	2-2	0	1	1	2	2	2	2	0	1	0	0	-9
0	Greg Spate		03:53	0-0	0-0	0-0	0	0	0	1	0	0	0	0	0	0	0	-3
Team							0	0	0			0		1				
Tota	als			26-57	10-30	15-19	8	21	29	19	17	77	12	8	9	3	2	2

Shootin	ng By Po	eriod					
1 st FG%	14-28	50.0%					
3PT%	4-15	26.7%					
FT%	6-7	85.7%					
2 nd FG%	12-29	41.4%					
3PT%	6-15	40.0%					
FT%	9-12	75%					
GMFG%	26-57	45.6%					
3PT%	10-30	33.3%					
FT%	15-19	78.9%					

Dead Ball Rebounds: 5, 0

Technical Fouls: NONE

	UCSD	CHIC					
	บเวบ	CHIC					
Biggest lead	4 (1 st 16:30)	9 (2 nd 16:19)					
Best Scoring Run	8 (2 nd 8:00)	8 (2 nd 16:19)					
Lead Changes	1	5					
Times Tied	10						
Time with Lead	13:42	21:08					

	_	_
Points from	UCSD	CHIC
Turnovers	10	15
Paint	36	28
Second Chance	6	17
Fast Breaks	7	19
Bench	21	2

Period by Period Scoring												
1st 2nd TOT												
UCSD	38	37	75									
CHIC	38	39	77									



Official Basketball Play by Play - First Half UC San Diego at Chicago State 03/23/24 Ocean Center Daytona Beach, Fl

03/23/24 Ocean Center, Daytona Beach, FL 2024 Ro CBI Round 1 Game 2 Game Time: 3:30 PM Game Duration: 1:59

Officials:

Period 1

Period Starters:

 CHIC
 1 Cardet W
 12 Davis B
 15 Crawford N
 22 Jernigan C
 24 Corbett J

 UCSD
 4 Pope B
 10 Gray H
 12 Tait-Jones A
 33 Brooks J
 35 Nwaokorie F

Game Time	CHIC	Score	Diff	UCSD
20:00	22 JERNIGAN C jumpball won			33 BROOKS J jumpball lost
19:43	12 DAMS B 3pt FG, jump shot missed			
19:40				10 GRAY H defensive rebound (1)
19:26		0-2	-2	35 NWAOKORIE F 2pt FG in the paint, layup made (2)
19:00	1 CARDET W3pt FG, jump shot missed			
18:57				33 BROOKS J defensive rebound (1)
18:57	22 JERNIGAN C foul personal (1 - 1)			33 BROOKS J foul drawn (1)
18:34				4 POPE B 2pt FG in the paint, driving layup missed
18:31	1 CARDET W defensive rebound (1)			
18:27	12 DAMS B turnover bad pass (1)			
18:23	12 DAMS B steal (1)			10 GRAY H turnover lost ball (1)
18:17	1 CARDET W2pt FG fast break from turnover in the paint, layup made (2)	2-2	0	
18:17	12 DAMS B assist (1)			
18:04				10 GRAY H 2pt FG outside the paint, jump shot missed
18:01				10 GRAY H offensive rebound (2)
18:01	jump ball situation			
17:53				12 TAIT-JONES A 2pt FG second chance in the paint, driving layup missed
17:50	24 CORBETT J defensive rebound (1)			
17:45	15 CRAWFORD N turnover bad pass (1)			
17:32	15 CRAWFORD N foul personal (1 - 2)			12 TAIT-JONES Afoul drawn (1)
17:10		2-5	-3	12 TAIT-JONES A 3pt FG from turnover, turnaround jump shot made (3)
16:46	12 DAMS B 2pt FG in the paint, layup made (2)	4-5	-1	
16:46	24 CORBETT J assist (1)			
16:30		4-8	-4	4 POPE B 3pt FG, jump shot made (3)
16:30				35 NWAOKORIE Fassist (1)
16:02	24 CORBETT J 3pt FG, jump shot made (3)	7-8	-1	
15:39	1 CARDET W steal (1)			10 GRAY H turnover bad pass (2)
15:33	24 CORBETT J 2pt FG fast break from turnover in the paint, layup made (5)	9-8	1	
15:33	1 CARDET Wassist (1)			
15:13		9-11	-2	4 POPE B 3pt FG, jump shot made (6)
15:11		Timeout	media	·
14:54	15 CRAWFORD N 3pt FG, jump shot missed			
14:51				35 NWAOKORIE F defensive rebound (1)
14:31				4 POPE B 2pt FG in the paint, floating jump shot missed
14:27				25 TSHIMANGA E offensive rebound (1)
14:26	2 JEAN-CHARLES D steal (1)			25 TSHIMANGA E turnover lost ball (1)
14:23	24 CORBETT J foul drawn (1)			25 TSHIMANGA E foul personal (1 - 1)
14:16	2 JEAN-CHARLES D 3pt FG from turnover, jump shot missed			
14:14				10 GRAY H defensive rebound (3)
13:54				35 NWAOKORIE F 3pt FG, jump shot missed



Official Basketball Play by Play- First Half UC San Diego at Chicago State

03/23/24 Ocean Center, Daytona Beach, FL 2024 Ro CBI Round 1 Game 2 Game Duration: 1:59

Game Time: 3:30 PM

13:50 24 CORBETT J defensive rebound (2)		2112			Officials
13.31 24 CORBETT J 3pt FG, jump shot made (B) 12-11 1 1 2 13 MCGHIET 3pt FG, jump shot made (3) 13.08 10 NEAL Actual drawn (1) 25 TSHIMANGAE (au) personal (2 - 2)	Game Time	CHIC	Score	Diff	UCSD
12-14 -2 13 MCGHIET 3pt FG, jump shot made (3)		· ·			
13.98		24 CORBETT J 3pt FG , jump shot made (8)			101001115 70 (50)
13.08 10 NEAL Afout drawn (1) 25 TSHIMMNGAE fout personal (2 - 2) 12.52 10 NEAL Aget RG, jump shot missed 25 TSHIMMNGAE defensive rebound (2) 12.35 12 DAMS B fout drawn (1) 35 NWACKORIE F fout offensive (1 - 3) 35 NWACKORIE F furnover offensive (1) 12.21 24 CORBETT J 2pt RG from tumover outside the paint, jump shot made (10) 14.14 0 13 NCGHIE T assist (1) 14.15 12 DAMS B tumover travel (2) 13 MCGHIE T assist (1) 11.16 12 DAMS B tumover travel (2) 13 MCGHIE T assist (1) 11.18 12 DAMS B tumover travel (2) 13 MCGHIE T assist (1) 11.18 12 DAMS B tumover travel (2) 13 MCGHIE T assist (1) 12 TATT-JONES A 2pt RG from tumover in the paint, layup missed 12 TATT-JONES A 2pt RG from tumover in the paint, layup missed 13 MCGHIE T 2pt RG fast break, jump shot made (6) 17.16 1 12 TATT-JONES A 2pt RG in the paint, driving layup missed 13 MCGHIE T 2pt RG second chance in the paint, jump shot missed 13 MCGHIE T 2pt RG second chance in the paint, jump shot missed 13 MCGHIE T 2pt RG second chance in the paint, jump shot missed 13 MCGHIE T 2pt RG second chance in the paint, jump shot missed 13 MCGHIE T 2pt RG second chance in the paint, jump shot missed 13 MCGHIE T 2pt RG second chance in the paint, jump shot missed 13 MCGHIE T 2pt RG second chance in the paint, jump shot missed 13 MCGHIE T 2pt RG second chance in the paint, jump shot missed 13 MCGHIE T 2pt RG second chance in the paint, jump shot missed 13 MCGHIE T 2pt RG second chance in the paint, jump shot missed 13 MCGHIE T 2pt RG second chance in the paint, jump shot missed 13 MCGHIE T 2pt RG second chance in the paint, jump shot missed 13 MCGHIE T 2pt RG second chance in the paint, jump shot missed 13 MCGHIE T 2pt RG second chance in the paint, jump shot missed 13 MCGHIE T 2pt RG second chance in the paint, jump shot missed 13 MCGHIE T 2pt RG second chance in the paint, jump shot missed 13 MCGHIE T 2pt RG second chance in the paint, jump shot missed 13 MCGHIE T 2pt RG secon			12-14	-2	
12:52					
12:49 25 TSHIMNIGAE defensive rebound (2) 35 NMACKORIE F foul offensive (1 - 3) 35 NMACKORIE F foul offensive (1 - 3) 35 NMACKORIE F four offensive (1 - 3) 35 NMACKORIE F tumover offensive (1 - 3) 35 NMACKORIE F tumover offensive (1) 14-14 0 14-16 -2 25 TSHIMNIGAE 2pt FG in the paint, dunk made (2) 13 MCGHIET assist (1) 114-15 12 DAWIS B tumover travel (2) 13 MCGHIET assist (1) 114-16 12 DAWIS B tumover travel (2) 13 MCGHIET assist (1) 114-16 12 TATI-JONES A2pt FG from tumover in the paint, layup missed 12 TATI-JONES A2pt FG from tumover in the paint, layup missed 12 TATI-JONES A2pt FG in the paint, driving layup missed 13 MCGHIET 2pt FG second chance in the paint, driving layup missed 13 MCGHIET 2pt FG second chance in the paint, layup missed 13 MCGHIET 2pt FG second chance in the paint, layup missed 13 MCGHIET 2pt FG second chance in the paint, layup missed 15 CRAWFORN C defensive rebound (1) 2 JEAN-CHARLES D defensive rebound (1) 2 JEAN-CHARLES D defensive rebound (1) 35 NWACKORIE F defensive rebound (2) 35 NWACKORIE F defensive rebound (2) 36 NWACKORIE F defensive rebound (2) 36 NWACKORIE F defensive rebound (2) 37 NWACKORIE F defensive rebound (2) 38 NWACKORIE F 2pt FG from tumover in the paint, hook shot made (4) 38 NWACKORIE F 2pt FG from tumover in the paint, hook shot made (4) 38 NWACKORIE F 2pt FG from tumover in the paint, hook shot made (4) 38 NWACKORIE F 2pt FG from tumover in the paint, hook shot made (4) 38 NWACKORIE F 2pt FG from tumover in the paint, hook shot made (4) 38 NWACKORIE F 2pt FG from tumover in the paint, hook shot made (4) 38 NWACKORIE F 2pt FG from tumover in the paint, hook shot made (4) 38 NWACKORIE F 2pt FG from tumover in the paint, hook shot made (4) 38 NWACKORIE F 2pt FG from tumover in the paint, hook shot made (4) 38 NWACKORIE F 2pt FG from tumover in the paint, hook sh		1.1			25 TSHIMANGA E foul personal (2 - 2)
12.35		10 NEAL A3pt FG, jump shot missed			
12:35 24 CORBETT J 2pt FG from turnover outside the paint, jump to the made (10) 14-14 0 14-16 -2 25 TSHIMANGAE 2pt FG in the paint, dunk, made (2) 12:00 14-16 -2 25 TSHIMANGAE 2pt FG in the paint, dunk, made (2) 13 MCGHIET assist (1) 11:45 12 DAMS B turnover travel (2) 11:45 12 DAMS B turnover travel (2) 11:45 12 TAT-JONES A 2pt FG from turnover in the paint, layup missed 12 TAT-JONES A 2pt FG from turnover in the paint, layup missed 11:16 12 TAT-JONES A 2pt FG from turnover in the paint, layup missed 16 TAT-JONES A 2pt FG in the paint, driving layup missed 17-16 1 12 TAT-JONES A 2pt FG in the paint, driving layup missed 13 MCGHIET 2pt FG second chance in the paint, jump shot missed 13 MCGHIET 2pt FG second chance in the paint, jump shot missed 13 MCGHIET 2pt FG second chance in the paint, jump shot missed 13 MCGHIET 2pt FG second chance in the paint, jump shot missed 14 DAMS A 2pt FG in the paint, driving layup missed 15 DAMS A 2pt FG in the paint, driving layup missed 15 DAMS A 2pt FG in the paint, driving layup missed 15 DAMS A 2pt FG in the paint, driving layup missed 15 DAMS A 2pt FG in the paint, driving layup missed 15 DAMS A 2pt FG in the paint, driving layup missed 15 DAMS A 2pt FG in the paint, driving layup missed 15 DAMS A 2pt FG in the paint, driving layup missed 15 DAMS A 2pt FG in the paint, driving layup missed 15 DAMS A 2pt FG in the paint, driving layup missed 15 DAMS A 2pt FG in the paint, driving layup missed 15 DAMS A 2pt FG in the paint, driving layup missed 15 DAMS A 2pt FG in the paint, driving layup missed 15 DAMS A 2pt FG in the paint, driving layup missed 15 DAMS A 2pt FG in the paint, layup missed 15 DAMS A 2pt FG in the paint, layup missed 15 DAMS A 2pt FG in the paint, layup missed 15 DAMS A 2pt FG in the paint, layup missed 12 TAT-JONES A 2pt FG in the paint, layup missed 12 TAT-JONES A 2pt FG in the paint, layup missed 12 TAT-JONES A 2pt FG in the paint, layup missed 12 TAT-JONE					
1221		12 DAMS B foul drawn (1)			` '
12-00 14-16 -2 25 TSHIMANGAE 2pt FG in the paint, dunk, made (2) 12-00 13 MCGHIET assist (1) 13 MCGHIET assist (1) 114-15 12 DAMS B turnover travel (2) 13 MCGHIET assist (1) 114-15 14 14 15 15 15 16 16 16 16 16	12:35				35 NWAOKORIE F turnover offensive (1)
12:00	12:21		14-14	0	
11:45 12 DAMS B tumover travel (2) Timeout media	12:00		14-16	-2	25 TSHIMANGA E 2pt FG in the paint, dunk, made (2)
11:45	12:00				13 MCGHIE T assist (1)
11:18	11:45	12 DAMS B turnover travel (2)			
11:15 24 CORBETT J defensive rebound (3) 11:10 1 CARDET W3pt FG fast break, jump shot made (5) 17-16 1 1 1 1 1 1 1 1 1	11:45		Timeou	ıt media	•
11:10	11:18				
10:48	11:15	24 CORBETT J defensive rebound (3)			
10:48	11:10	1 CARDET W3pt FG fast break, jump shot made (5)	17-16	1	
10:48	10:48				12 TAIT-JONES A2pt FG in the paint, driving layup missed
10:35 2 JEAN-CHARLES D defensive rebound (1) 2 JEAN-CHARLES D 2pt FG in the paint, driving layup missed 35 NWAOKORIE F defensive rebound (2) 10:06 35 NWAOKORIE F defensive rebound (2) 0 MCCORMCK C 3pt FG, jump shot missed 09:59 22 JERNIGAN C defensive rebound (1) 09:30 1 CARDET W 3pt FG, jump shot missed 09:29 offensive dead ball rebound (1) 09:29 turnover shot clock (4) 17-18 -1 35 NWAOKORIE F 2pt FG from turnover in the paint, hook shot made (4) 13 MCGHIE T block (1) 13 MCGHIE T block (1) 13 MCGHIE T block (1) 15 CRAWFORD N froe throw 1 - 2 missed 08:40 15 CRAWFORD N free throw 1 - 2 missed 08:40 15 CRAWFORD N free throw 2 - 2 made (1) 18-18 0 12 TAIT-JONES A 2pt FG in the paint, layup missed 08:20 12 TAIT-JONES A 2pt FG in the paint, layup missed 12 TAIT-JONES A offensive rebound (1) 13 TAIT-JONES A offensive rebound (1) 14 TAIT-JONES A offensive rebound (1) 14 TAIT-JONES A offens	10:48				
10:10 2 JEAN-CHARLES D 2pt FG in the paint, driving layup missed 10:06 35 NWACKORIE F defensive rebound (2) 10:02 0 MCCORMICK C 3pt FG , jump shot missed 09:59 22 JERNIGAN C defensive rebound (1) 09:30 1 CARDET W3pt FG , jump shot missed 09:29 offensive dead ball rebound (1) 09:29 tumover shot clock (4) 17-18 -1 35 NWACKORIE F 2pt FG from tumover in the paint, hook shot made (4) 08:40 1 CARDET W3pt FG , jump shot blocked 08:40 1 CARDET W3pt FG , jump shot blocked 08:40 1 CARDET W3pt FG , jump shot blocked 08:40 15 CRAWFORD N offensive rebound (1) 08:40 15 CRAWFORD N foul drawn (1) 08:40 15 CRAWFORD N foul drawn (1) 08:40 0ffensive dead ball rebound (2) 08:40 15 CRAWFORD N free throw 1 - 2 missed 08:40 0ffensive dead ball rebound (2) 18-18 0 12 TAIT-JONES A 2pt FG in the paint, layup missed 08:20 12 TAIT-JONES A Offensive rebound (1)	10:37				13 MCGHIE T 2pt FG second chance in the paint, jump shot missed
10:10 2 JEAN-CHARLES D 2pt FG in the paint, driving layup missed 10:06 35 NWACKORIE F defensive rebound (2) 10:02 0 MCCORMICK C 3pt FG , jump shot missed 09:59 22 JERNIGAN C defensive rebound (1) 09:30 1 CARDET W3pt FG , jump shot missed 09:29 offensive dead ball rebound (1) 09:29 tumover shot clock (4) 17-18 -1 35 NWACKORIE F 2pt FG from tumover in the paint, hook shot made (4) 08:40 1 CARDET W3pt FG , jump shot blocked 08:40 1 CARDET W3pt FG , jump shot blocked 08:40 1 CARDET W3pt FG , jump shot blocked 08:40 15 CRAWFORD N offensive rebound (1) 08:40 15 CRAWFORD N foul drawn (1) 08:40 15 CRAWFORD N foul drawn (1) 08:40 0ffensive dead ball rebound (2) 08:40 15 CRAWFORD N free throw 1 - 2 missed 08:40 0ffensive dead ball rebound (2) 18-18 0 12 TAIT-JONES A 2pt FG in the paint, layup missed 08:20 12 TAIT-JONES A Offensive rebound (1)	10:35	2 JEAN-CHARLES D defensive rebound (1)			
10:02		2 JEAN-CHARLES D 2pt FG in the paint, driving layup			
10:02	10:06				35 NWAOKORIE F defensive rebound (2)
09:59 22 JERNIGAN C defensive rebound (1) 9:30 1 CARDET W 3pt FG , jump shot missed 09:29 offensive dead ball rebound (1) 9:29 1 tumover shot clock (4) 1 tumover shot clock (4) 1 tumover shot clock (4) 35 NWACKORIE F 2pt FG from tumover in the paint, hook shot made (4) 08:40 1 CARDET W 3pt FG , jump shot blocked 13 MCGHIE T block (1) 13 MCGHIE T block (1) 08:40 15 CRAWFORD N offensive rebound (1) 33 BROOKS J foul shooting (1 - 4) 08:40 15 CRAWFORD N free throw 1 - 2 missed 0 store throw 1 - 2 missed 08:40 0 offensive dead ball rebound (2) 15 CRAWFORD N free throw 2 - 2 made (1) 08:40 15 CRAWFORD N free throw 2 - 2 made (1) 18-18 0 08:23 12 TAIT-JONES A 2pt FG in the paint, layup missed 08:20 12 TAIT-JONES A offensive rebound (1)					
09:30 1 CARDET W 3pt FG , jump shot missed 09:29 offensive dead ball rebound (1) 09:29 turnover shot clock (4) 109:01 17-18 -1 35 NWACKORIE F 2pt FG from turnover in the paint, hook shot made (4) 08:40 1 CARDET W 3pt FG , jump shot blocked 08:40 13 MCGHIE T block (1) 08:40 15 CRAWFORD N offensive rebound (1) 08:40 15 CRAWFORD N foul drawn (1) 08:40 15 CRAWFORD N free throw 1 - 2 missed 08:40 offensive dead ball rebound (2) 08:40 15 CRAWFORD N free throw 2 - 2 made (1) 18-18 0 12 TAIT-JONES A 2pt FG in the paint, layup missed 08:20 12 TAIT-JONES A offensive rebound (1)		22 JERNIGAN C defensive rebound (1)			
09:29 offensive dead ball rebound (1) .1 35 NWACKORIE F 2pt FG from turnover in the paint, hook shot made (4) 09:01 17-18 -1 35 NWACKORIE F 2pt FG from turnover in the paint, hook shot made (4) 08:40 1 CARDET W 3pt FG , jump shot blocked 13 MCGHIE T block (1) 08:40 15 CRAWFORD N offensive rebound (1) 33 BROOKS J foul shooting (1 - 4) 08:40 15 CRAWFORD N free throw 1 - 2 missed 0 08:40 offensive dead ball rebound (2) 0 08:40 15 CRAWFORD N free throw 2 - 2 made (1) 18-18 0 08:23 12 TAIT-JONES A 2pt FG in the paint, layup missed 08:20 12 TAIT-JONES A offensive rebound (1)		1.1			
09:29 tumover shot clock (4) 17-18 -1 35 NWAOKORIE F 2pt FG from tumover in the paint, hook shot made (4) 08:40 1 CARDET W 3pt FG , jump shot blocked 13 MCGHIE T block (1) 08:40 15 CRAWFORD N offensive rebound (1) 33 BROOKS J foul shooting (1 - 4) 08:40 15 CRAWFORD N free throw 1 - 2 missed 08:40 08:40 offensive dead ball rebound (2) 08:40 08:40 15 CRAWFORD N free throw 2 - 2 made (1) 18-18 0 08:23 12 TAIT-JONES A 2pt FG in the paint, layup missed 08:20 12 TAIT-JONES A offensive rebound (1)					
09:01 17-18 -1 35 NWAOKORIE F 2pt FG from turnover in the paint, hook shot made (4) 08:40 1 CARDET W 3pt FG , jump shot blocked 13 MCGHIE T block (1) 08:40 15 CRAWFORD N offensive rebound (1) 33 BROOKS J foul shooting (1 - 4) 08:40 15 CRAWFORD N free throw 1 - 2 missed 33 BROOKS J foul shooting (1 - 4) 08:40 0ffensive dead ball rebound (2) 0ffensive dead ball rebound (2) 08:23 12 TAT-JONES A 2pt FG in the paint, layup missed 08:20 12 TAT-JONES A offensive rebound (1)		. ,			
08:40 1 CARDET W 3pt FG, jump shot blocked 08:40 13 MCGHIE T block (1) 08:40 15 CRAWFORD N offensive rebound (1) 08:40 15 CRAWFORD N foul drawn (1) 33 BROOKS J foul shooting (1 - 4) 08:40 15 CRAWFORD N free throw 1 - 2 missed 0 08:40 offensive dead ball rebound (2) 15 CRAWFORD N free throw 2 - 2 made (1) 18-18 0 08:23 12 TAIT-JONES A 2pt FG in the paint, layup missed 12 TAIT-JONES A offensive rebound (1)		amous one disact (1)	17-18	-1	·
08:40 13 MCGHIE T block (1) 08:40 15 CRAWFORD N offensive rebound (1) 08:40 15 CRAWFORD N foul drawn (1) 33 BROOKS J foul shooting (1 - 4) 08:40 15 CRAWFORD N free throw 1 - 2 missed 0ffensive dead ball rebound (2) 08:40 15 CRAWFORD N free throw 2 - 2 made (1) 18-18 0 08:23 12 TAIT-JONES A 2pt FG in the paint, layup missed 08:20 12 TAIT-JONES A offensive rebound (1)	08:40	1 CARDET W3pt FG . jump shot blocked			
08:40 15 CRAWFORD N offensive rebound (1) 33 BROOKS J foul shooting (1 - 4) 08:40 15 CRAWFORD N free throw 1 - 2 missed 08:40 08:40 offensive dead ball rebound (2) 08:40 08:40 15 CRAWFORD N free throw 2 - 2 made (1) 18-18 0 08:23 12 TAIT-JONES A2pt FG in the paint, layup missed 08:20 12 TAIT-JONES A offensive rebound (1)		The state of the s			13 MCGHIE T block (1)
08:40 15 CRAWFORD N foul drawn (1) 33 BROOKS J foul shooting (1 - 4) 08:40 15 CRAWFORD N free throw 1 - 2 missed 08:40 08:40 offensive dead ball rebound (2) 08:40 08:40 15 CRAWFORD N free throw 2 - 2 made (1) 18-18 0 08:23 12 TAIT-JONES A 2pt FG in the paint, layup missed 08:20 12 TAIT-JONES A offensive rebound (1)		15 CRAWFORD N offensive rebound (1)			
08:40 15 CRAWFORD N free throw 1 - 2 missed 08:40 offensive dead ball rebound (2) 08:40 15 CRAWFORD N free throw 2 - 2 made (1) 08:23 12 TAIT-JONES A 2pt FG in the paint, layup missed 08:20 12 TAIT-JONES A offensive rebound (1)		` '			33 BROOKS J foul shooting (1 - 4)
08:40 offensive dead ball rebound (2) 15 CRAWFORD N free throw 2 - 2 made (1) 18-18 0 08:23 12 TAT-JONES A2pt FG in the paint, layup missed 08:20 12 TAT-JONES A offensive rebound (1)					oo 2.100.100.100.1100.111g (,)
08:40 15 CRAWFORD N free throw 2 - 2 made (1) 18-18 0 08:23 12 TAIT-JONES A 2pt FG in the paint, layup missed 08:20 12 TAIT-JONES A offensive rebound (1)					
08:23 12 TAIT-JONES A2pt FG in the paint, layup missed 08:20 12 TAIT-JONES Aoffensive rebound (1)		` '	18-18	0	
08:20 12 TAIT-JONES A offensive rebound (1)					12 TAIT-IONES A 2nt EG in the paint lawn missed
10 Mod its 1 open disconditional distributions and the state of the st					
08:15 10 GRAY H offensive rebound (4)					
Y'			18-20	-2	10 GRAY H 2pt FG second chance in the paint, driving layup
07:35 15 CRAWFORD N 2pt FG in the paint, jump shot made (3) 20-20 0	07:35	15 CRAWFORD N 2pt FG in the paint, jump shot made (3)	20-20	0	111000 (E)
07:15 20-22 -2 12 TAIT-JONES A2pt FG in the paint, floating jump shot made (5)	07:15		20-22	-2	
07:15 10 GRAY H assist (1)	07:15				10 GRAY H assist (1)



Official Basketball Play by Play - First Half UC San Diego at Chicago State

Game Time: 3:30 PM Game Duration: 1:59

03/23/24 Ocean Center, Daytona Beach, FL 2024 Ro CBI Round 1 Game 2

				Officials
Game Time	CHIC	Score	Diff	UCSD
06:55	1 CARDET W 3pt FG, jump shot missed			
06:51	15 CRAWFORD N offensive rebound (2)			
06:39	1 CARDET W2pt FG second chance in the paint, driving layup made (7)	22-22	0	
06:39	1 CARDET W foul drawn (1)			25 TSHIMANGA E foul shooting (3 - 5)
06:39		Timeou	ıt media	
06:39	1 CARDET W free throw 1 - 1 made (8)	23-22	1	
06:25	15 CRAWFORD N steal (1)			12 TAIT-JONES A turnover lost ball (1)
06:21	1 CARDET W 2pt FG from turnover in the paint, driving layup missed			
06:16				4 POPE B defensive rebound (1)
06:14	12 DAMS B foul personal (1 - 3)			4 POPE B foul drawn (1)
06:06	24 CORBETT J foul shooting (1 - 4)			10 GRAY H foul drawn (1)
06:06		23-23	0	10 GRAY H free throw 1 - 2 made (3)
06:06		23-24	-1	10 GRAY H free throw 2 - 2 made (4)
05:46	24 CORBETT J foul drawn (2)			35 NWAOKORIE F foul shooting (2 - 6)
05:46	24 CORBETT J free throw 1 - 2 made (11)	24-24	0	
05:46	24 CORBETT J free throw 2 - 2 made (12)	25-24	1	
05:31		25-26	-1	10 GRAY H 2pt FG in the paint, driving layup made (6)
05:08	10 NEAL A3pt FG, jump shot missed			
05:03				10 GRAY H defensive rebound (5)
04:58		25-29	-4	13 MCGHIE T 3pt FG, jump shot made (6)
04:58				10 GRAY H assist (2)
04:54	Timeout 30 Sec			
04:32	12 DAMS B 3pt FG, jump shot made (5)	28-29	-1	
04:32	10 NEAL Aassist (1)			
04:04	``	28-31	-3	33 BROOKS J 2pt FG in the paint, layup made (2)
04:04				10 GRAY H assist (3)
03:33		Timeou	ıt media	\
03:30	24 CORBETT J 3pt FG, jump shot missed			
03:26	1 CARDET Woffensive rebound (2)			
03:26	1 CARDET W2pt FG second chance in the paint, layup made (10)	30-31	-1	
03:05	, ,			12 TAIT-JONES A 2pt FG in the paint, driving layup missed
03:02	1 CARDET W defensive rebound (3)			
02:57	15 CRAWFORD N 2pt FG fast break in the paint, driving layup made (5)	32-31	1	
02:33	,	32-33	-1	12 TAIT-JONES A 2pt FG in the paint, layup made (7)
02:03	15 CRAWFORD N 3pt FG , jump shot missed			11 1 pr 1 1 1 pr 1 1 1 pr 1 1 1 1 1 1 1
02:01	The state of the s			12 TAIT-JONES A defensive rebound (2)
01:56		32-35	-3	12 TAIT-JONES A 2pt FG in the paint, driving layup made (9)
01:56	2 JEAN-CHARLES D foul shooting (1 - 5)			12 TAIT-JONES Afoul drawn (2)
01:56	· · · · · · · · · · · · · · · · ·	32-36	-4	12 TAIT-JONES Afree throw 1 - 1 made (10)
01:32	1 CARDET W 2pt FG in the paint, driving layup made (12)	34-36	-2	12 11 11 25 125 11 11 21 21 21 21 21 21 21 21 21 21 21
01:11	2 JEAN-CHARLES D foul personal (2 - 6)		1 -	13 MCGHIE T foul drawn (1)
01:05	15 CRAWFORD N foul shooting (2 - 7)			13 MCGHIE T foul drawn (2)
01:05		34-37	-3	13 MCGHIE T free throw 1 - 2 made (7)
01:05		34-38	-3 -4	13 MCGHIE T free throw 1 - 2 made (7)
00:49	10 NEAL A2pt FG in the paint, driving layup missed	J-7-JU		10 WOOTHE 1 HOU BHOW 2 - 2 HIGGE (0)
00:49	12 DAVIS B offensive rebound (1)			
UU.43	IZ DAVIO D Olichaive leboullu (1)		1	



Official Basketball PlaybyPlay-First Half UC San Diego at Chicago State

03/23/24 Ocean Center, Daytona Beach, FL 2024 Ro CBI Round 1 Game 2

Game Time: 3:30 PM Game Duration: 1:59

Game Time	CHIC	Score	Diff	UCSD						
00:49	12 DAMS B foul drawn (2)			12 TAIT-JONES A foul shooting (1 - 7)						
00:49	12 DAMS B free throw 1 - 2 made (6)	35-38	-3							
00:49	12 DAMS B free throw 2 - 2 made (7)	36-38	-2							
00:39				10 GRAY H 2pt FG in the paint, driving layup missed						
00:36	10 NEAL A defensive rebound (1)									
00:34	1 CARDET W 2pt FG fast break in the paint, layup made (14)	38-38	0							
00:34	10 NEAL Aassist (2)									
00:22				Timeout 30 Sec						
00:01	10 NEAL Afoul shooting (1 - 8)			4 POPE B foul drawn (2)						
00:01				4 POPE B free throw 1 - 2 missed						
00:01				offensive dead ball rebound (1)						
00:01				4 POPE B free throw 2 - 2 missed						
00:00	24 CORBETT J defensive rebound (4)									
	ENI	OFPERIOD								
	CHIC 38-38 UCSD									



Official Basketball Box Score - First Half UC San Diego at Chicago State

03/23/24 Ocean Center, Daytona Beach, FL 2024 Ro CBI Round 1 Game 2 **Game Time:** 3:30 PM **Game Duration:** 1:59

Officials:

UC San Diego - 38

				FG	3P	FT	Re	bou	ınds	Fo	uls	TP	۸۵	то	СТ	Blo	cks	+/-
NO.	Name		Min	M-A	M-A	M-A	OR	DR	TOT	PF	FD	IF	2	10	31	BS	BA	+/-
12	Aniwaniwa Tait-Jones	F	14:33	4-9	1-1	1-1	1	1	2	1	2	10	0	1	0	0	0	4
33	J'Raan Brooks	F	14:33	1-1	0-0	0-0	0	1	1	1	1	2	0	0	0	0	0	1
35	Francis Nwaokorie	F	12:58	2-3	0-1	0-0	0	2	2	2	0	4	2	1	0	0	0	-2
4	Bryce Pope	G	16:55	2-4	2-2	0-2	0	1	1	0	2	6	0	0	0	0	0	1
10 Hayden Gray G			16:55	2-4	0-0	2-2	2	3	5	0	1	6	3	2	0	0	0	1
13	Tyler McGhie		15:34	2-4	2-3	2-2	0	0	0	0	2	8	1	0	0	1	0	-3
25	Emmanuel Tshimanga		05:27	1-1	0-0	0-0	1	1	2	3	0	2	0	1	0	0	0	-1
0	Camden McCormick	0-1	0-1	0-0	0	0	0	0	0	0	0	0	0	0	0	-1		
Team							1	0	1			0		0				
Tota	Totals 14-27 5-8 5					5-7	5	9	14	7	8	38	6	5	0	1	0	0

Shootin	Shooting By Period												
1 st FG%	14-27	51.9%											
3PT%	5-8	62.5%											
FT%	5-7	71.4%											
GMFG%	14-27	51.9%											
3PT%	5-8	62.5%											
FT%	5-7	71.4%											

Dead Ball Rebounds: 1, 0

Technical Fouls: NONE

Chicago State - 38

onicago cuat - co					_	-						-						
				FG	3P	FT	Re	bοι	ınds	Fo	uls	ТР	Λς	то	СТ	Blo	cks	+/-
NO.	Name		Min	M-A	M-A	M-A	OR	DR	TOT	PF	FD	16	2	2	5	BS	BA	+/-
15	Noble Crawford	H	13:25	2-4	0-2	1-2	2	0	2	2	1	5	0	1	1	0	0	-2
22	Cameron Jernigan	F	08:52	0-0	0-0	0-0	0	1	1	1	0	0	0	0	0	0	0	-4
1	Wesley Cardet	G	19:42	6-11	1-5	1-1	1	2	3	0	1	14	1	0	1	0	1	1
12	Brent Davis	G	17:37	2-3	1-2	2-2	1	0	1	1	2	7	1	2	1	0	0	0
24	Jahsean Corbett	G	20:00	4-5	2-3	2-2	0	4	4	1	2	12	1	0	0	0	0	0
2	Deshawn Jean-Charles		08:00	0-2	0-1	0-0	0	1	1	2	0	0	0	0	1	0	0	4
10	A.J. Neal		09:34	0-3	0-2	0-0	0	1	1	1	1	0	2	0	0	0	0	2
0	Greg Spate		02:50	0-0	0-0	0-0	0	0	0	0	0	0	0	0	0	0	0	-1
Team				0	0	0			0		1							
Tota	ıls			14-28	4-15	6-7	4	9	13	8	7	38	5	4	4	0	1	0

Shooting By Period												
1 st FG%	14-28	50.0%										
3PT%	4-15	26.7%										
FT%	6-7	85.7%										
GMFG%	14-28	50.0%										
3PT%	4-15	26.7%										
FT%	6-7	85.7%										

Dead Ball Rebounds: 2, 0

Technical Fouls: NONE

	UCSD CHIC						
Biggest lead	4 (1 st 16:30)	1 (1 st 15:33)					
Best Scoring Run	5 (1 st 4:58)	5 (1 st 15:33)					
Lead Changes	1	2					
Times Tied	8						
Time with Lead	12:16	04:04					

Points from	UCSD	CHIC
Turnovers	5	6
Paint	18	18
Second Chance	2	8
Fast Breaks	0	11
Bench	10	0

Period by Period Scoring											
1st 2nd TOT											
UCSD	38	37	75								
CHIC	38	39	77								



Official Basketball Play by Play - Second Half UC San Diego at Chicago State 03/23/24 Ocean Center, Daytona Beach, FL

03/23/24 Ocean Center, Daytona Beach, FL 2024 Ro CBI Round 1 Game 2 Game Time: 3:30 PM Game Duration: 1:59

Officials:

Period 2

Period Starters:

 CHIC
 1 Cardet W
 12 Davis B
 15 Crawford N
 22 Jernigan C
 24 Corbett J

 UCSD
 4 Pope B
 10 Gray H
 12 Tait-Jones A
 33 Brooks J
 35 Nwaokorie F

Game Time	CHIC	Score	Diff	UCSD
19:31	1 CARDET W2pt FG in the paint, jump shot made (16)	40-38	2	
19:31				12 TAIT-JONES A 2pt FG in the paint, layup blocked
19:31	22 JERNIGAN C block (1)			
19:20	24 CORBETT J defensive rebound (5)			
19:19	12 DAMS B 2pt FG in the paint, layup missed			
19:19				12 TAIT-JONES A defensive rebound (3)
19:14				4 POPE B 3pt FG, jump shot missed
19:07	22 JERNIGAN C defensive rebound (2)			
18:45	1 CARDET W3pt FG, jump shot missed			
18:42				10 GRAY H defensive rebound (6)
18:29		40-40	0	33 BROOKS J 2pt FG in the paint, layup made (4)
18:29				4 POPE B assist (1)
18:29	15 CRAWFORD N foul shooting (3 - 1)			33 BROOKS J foul drawn (2)
18:24				33 BROOKS J free throw 1 - 1 missed
18:23	22 JERNIGAN C defensive rebound (3)			
18:19	12 DAMS B 3pt FG, jump shot made (10)	43-40	3	
18:19	1 CARDET Wassist (2)			
17:51		43-42	1	10 GRAY H 2pt FG in the paint, floating jump shot made (8)
17:31	15 CRAWFORD N 3pt FG, jump shot made (8)	46-42	4	
17:31	12 DAMS B assist (2)			
17:10	22 JERNIGAN C steal (1)			33 BROOKS J turnover lost ball (1)
17:04	1 CARDET W2pt FG fast break from turnover in the paint, dunk, made (18)	48-42	6	
17:03		Timeou	media	
16:45	22 JERNIGAN C steal (2)			4 POPE B turnover lost ball (1)
16:24	1 CARDET W2pt FG from turnover in the paint, jump shot missed			
16:20	24 CORBETT J offensive rebound (6)			
16:19	15 CRAWFORD N 3pt FG from turnover second chance, jump shot made (11)	51-42	9	
16:19	24 CORBETT J assist (2)			
16:02		51-44	7	12 TAIT-JONES A 2pt FG in the paint, driving layup made (12)
16:02				4 POPE B assist (2)
15:37	24 CORBETT J 2pt FG in the paint, layup made (14)	53-44	9	
15:28		53-47	6	13 MCGHIE T 3pt FG, jump shot made (11)
15:28				12 TAIT-JONES Aassist (1)
14:53	12 DAMS B 3pt FG, jump shot missed			
14:50				35 NWAOKORIE F defensive rebound (3)
14:49	24 CORBETT J foul personal (2 - 2)			12 TAIT-JONES A foul drawn (3)
14:49		Timeou	media	
14:38		53-49	4	4 POPE B 2pt FG in the paint, driving layup made (8)
14:23	1 CARDET W2pt FG outside the paint, pull up jump shot made (20)	55-49	6	
14:00	12 DAMS B foul personal (2 - 3)			12 TAIT-JONES Afoul drawn (4)



Official Basketball Play by Play - Second Half UC San Diego at Chicago State 03/23/24 Ocean Center, Paytona Beach, Fl

03/23/24 Ocean Center, Daytona Beach, FL 2024 Ro OBI Round 1 Game 2 Game Time: 3:30 PM Game Duration: 1:59

Game Time	CHIC	Score	Diff	UCSD
13:45	10 NEAL Asteal (1)	Score	UII	4 POPE B turnover bad pass (2)
13:40	2 JEAN-CHARLES D 2pt FG from turnover in the paint, layup missed			41 O E B tulliovel bau pass (2)
13:37	missed			4 POPE B defensive rebound (2)
13:33	24 CORBETT J foul personal (3 - 4)			25 TSHIMANGA E foul drawn (1)
13:24	2 i del 1821 i disai porcental (o i i)			4 POPE B 3pt FG, pull up jump shot missed
13:22				10 GRAY H offensive rebound (7)
13:20	12 DAVIS B foul personal (3 - 5)			12 TAIT-JONES Afoul drawn (5)
13:06	12 Briville Britain personnan (o o)			13 MCGHIE T 2pt FG second chance in the paint, turnaround jump shot missed
13:03	24 CORBETT J defensive rebound (7)			, ,
12:37	24 CORBETT J 3pt FG , jump shot missed			
12:35	, , ,			13 MCGHIE T defensive rebound (1)
12:06				13 MCGHIE T 2pt FG outside the paint, jump shot missed
12:04	15 CRAWFORD N defensive rebound (3)			The second secon
11:44	15 CRAWFORD N turnover bad pass (2)			10 GRAYH steal (1)
11:38	(-)	55-52	3	4 POPE B 3pt FG fast break from turnover, jump shot made (11)
11:38				10 GRAY H assist (4)
11:16	1 CARDET W3pt FG, jump shot missed			,
11:12	7			13 MCGHIE T defensive rebound (2)
10:57				12 TAIT-JONES A 2pt FG in the paint, layup missed
10:55	15 CRAWFORD N defensive rebound (4)			
10:52	(-)	Timeou	ıt media	
10:50	15 CRAWFORD N turnover bad pass (3)			4 POPE B steal (1)
10:24	le of an oral reason sau page (c)			35 NWAOKORIE F 2pt FG from turnover in the paint, dunk, blocked
10:24	22 JERNIGAN C block (2)			
10:09				35 NWAOKORIE F offensive rebound (4)
10:08				13 MCGHIE T 3pt FG from turnover second chance, jump shot missed
10:05				35 NWAOKORIE F offensive rebound (5)
10:03				35 NWAOKORIE F 2pt FG from turnover second chance in the paint, layup missed
10:02	2 JEAN-CHARLES D defensive rebound (2)			
10:02	2 JEAN-CHARLES D foul drawn (1)			35 NWAOKORIE F foul personal (3 - 1)
09:34	24 CORBETT J 2pt FG outside the paint, jump shot missed			
09:31				10 GRAY H defensive rebound (8)
09:23		55-54	1	4 POPE B 2pt FG in the paint, driving layup made (13)
09:08	1 CARDET W2pt FG in the paint, driving layup missed			
09:06				13 MCGHIE T defensive rebound (3)
08:51	2 JEAN-CHARLES D foul shooting (3 - 6)			35 NWAOKORIE F foul drawn (1)
08:51				35 NWAOKORIE F free throw 1 - 2 missed
08:51				offensive dead ball rebound (2)
08:51		55-55	0	35 NWAOKORIE F free throw 2 - 2 made (5)
08:30	1 CARDET W3pt FG, jump shot missed			222 (5)
08:28				4 POPE B defensive rebound (3)
08:22				4 POPE B 2pt FG in the paint, driving layup blocked
08:22	15 CRAWFORD N block (1)			z z painty arring layup blooked
08:22			1	offensive rebound (27)



Official Basketball Play by Play - Second Half **UC San Diego at Chicago State** 03/23/24 Ocean Center, Daytona Beach, FL 2024 Ro CBI Round 1 Garre 2

at Chicago State

outer Davtona Beach R

Officials:

Game Time: 3:30 PM

	ALUA .			Orniciais
Game Time	CHIC	Score	Diff	UCSD
08:14				4 POPE B 2pt FG second chance in the paint, jump shot missed
08:12				offensive rebound (28)
08:00		55-57	-2	25 TSHIMANGA E 2pt FG second chance in the paint, layup made (4)
08:00				4 POPE B assist (3)
07:41	15 CRAWFORD N 3pt FG, jump shot missed			
07:39				25 TSHIMANGA E defensive rebound (3)
07:18	0 SPATE G foul shooting (1 - 7)			25 TSHIMANGA E foul drawn (2)
07:18		Timeou	t media	
07:18				25 TSHIMANGA E free throw 1 - 2 missed
07:18				offensive dead ball rebound (3)
07:18				25 TSHIMANGA E free throw 2 - 2 missed
07:16	24 CORBETT J defensive rebound (8)			
07:02	15 CRAWFORD N foul drawn (2)			25 TSHIMANGA E foul shooting (4 - 2)
07:02	15 CRAWFORD N free throw 1 - 2 missed			
07:02	offensive dead ball rebound (3)			
07:02	15 CRAWFORD N free throw 2 - 2 made (12)	56-57	-1	
06:51	15 CRAWFORD N foul personal (4 - 8)			12 TAIT-JONES A foul drawn (6)
06:51				12 TAIT-JONES A 1&1 free throw 1 missed
06:48	22 JERNIGAN C defensive rebound (4)			
06:43	1 CARDET W 2pt FG in the paint, layup missed			
06:38	22 JERNIGAN C offensive rebound (5)			
06:34	1 CARDET W 3pt FG second chance, jump shot made (23)	59-57	2	
06:34	15 CRAWFORD N assist (1)			
06:13	22 JERNIGAN C foul shooting (2 - 9)			12 TAIT-JONES Afoul drawn (7)
06:13				12 TAIT-JONES Afree throw 1 - 2 missed
06:13				offensive dead ball rebound (4)
06:13		59-58	1	12 TAIT-JONES A free throw 2 - 2 made (13)
05:54	24 CORBETT J 3pt FG, jump shot made (17)	62-58	4	
05:54	1 CARDET Wassist (3)			
05:26		62-61	1	13 MCGHIE T 3pt FG , jump shot made (14)
05:26				10 GRAYH assist (5)
05:07	1 CARDET W 3pt FG, jump shot missed			
05:04	22 JERNIGAN C offensive rebound (6)			
04:47	24 CORBETT J 3pt FG second chance, jump shot made (20)	65-61	4	
04:47	1 CARDET Wassist (4)			
04:20				13 MCGHIE T 3pt FG, jump shot missed
04:17	24 CORBETT J defensive rebound (9)			
04:00	1 CARDET W 2pt FG in the paint, layup made (25)	67-61	6	
03:43		67-64	3	4 POPE B 3pt FG, jump shot made (16)
03:43		- -		35 NWAOKORIE F assist (3)
03:43		Timeou	t media	1
03:28	24 CORBETT J 2pt FG in the paint, driving layup missed			
03:26				12 TAIT-JONES Adefensive rebound (4)
03:06	15 CRAWFORD N steal (2)			4 POPE B turnover bad pass (3)
03:00	24 CORBETT J 2pt FG fast break from turnover in the paint, layup made (22)	69-64	5	
03:00	2 JEAN-CHARLES D assist (1)			
55.00				



Official Basketball Play by Play - Second Half UC San Diego at Chicago State

Game Time: 3:30 PM Game Duration: 1:59

03/23/24 Ocean Center, Daytona Beach, FL 2024 Ro CBI Round 1 Game 2

Game Time	CHIC	Score	Diff	UCSD
02:42	3.10	69-66	3	13 MCGHIE T 2pt FG in the paint, layup made (16)
02:42	10 NEAL Afoul shooting (2 - 10)			13 MCGHIE T foul drawn (3)
02:42	g (2 · · ·)	69-67	2	13 MCGHIE T free throw 1 - 1 made (17)
02:14	15 CRAWFORD N 3pt FG , jump shot blocked			
02:14				4 POPE B block (1)
02:10	2 JEAN-CHARLES D offensive rebound (3)			
	2 JEAN-CHARLES D 2pt FG second chance outside the			
02:09	paint, jump shot missed			
02:07				10 GRAY H defensive rebound (9)
01:54	15 CRAWFORD N steal (3)			12 TAIT-JONES A turnover bad pass (2)
01:51	15 CRAWFORD N foul drawn (3)			13 MCGHIE T foul shooting (1 - 3)
01:51	15 CRAWFORD N free throw fast break 1 - 2 missed			
01:51	offensive dead ball rebound (4)			
01:51	15 CRAWFORD N free throw fast break 2 - 2 made (13)	70-67	3	
01:36				4 POPE B 3pt FG, pull up jump shot missed
01:33	15 CRAWFORD N defensive rebound (5)			
01:09	2 JEAN-CHARLES D 3pt FG, jump shot missed			
01:07				35 NWAOKORIE F defensive rebound (6)
01:07	22 JERNIGAN C foul personal (3 - 11)			35 NWAOKORIE F foul drawn (2)
01:07		70-68	2	35 NWAOKORIE F free throw fast break 1 - 2 made (6)
01:07				35 NWAOKORIE F free throw fast break 2 - 2 missed
01:05	22 JERNIGAN C defensive rebound (7)			
01:02	1 CARDET W foul drawn (2)			10 GRAY H foul personal (1 - 4)
01:00	1 CARDET W foul drawn (3)			0 MCCORMICK C foul personal (1 - 5)
00:57	15 CRAWFORD N foul drawn (4)			10 GRAY H foul personal (2 - 6)
00:47	1 CARDET W foul drawn (4)			10 GRAY H foul flagrant 1 (3 - 7)
00:47	1 CARDET W free throw 1 - 2 made (26)	71-68	3	
00:47	1 CARDET W free throw 2 - 2 made (27)	72-68	4	
00:46	1 CARDET W foul drawn (5)			12 TAIT-JONES Afoul personal (2 - 8)
00:46	1 CARDET W1&1 free throw 1 made (28)	73-68	5	
00:46	1 CARDET W1&1 free throw 2 made (29)	74-68	6	
00:46	Timeout 60 Sec			
00:32		74-70	4	12 TAIT-JONES A2pt FG in the paint, driving layup made (15)
00:32	10 NEAL A foul drawn (2)			13 MCGHIE T foul personal (2 - 9)
00:32	10 NEAL A1&1 free throw 1 made (1)	75-70	5	
00:32	10 NEAL A1&1 free throw 2 made (2)	76-70	6	
00:25		76-73	3	35 NWAOKORIE F 3pt FG fast break, jump shot made (9)
00:25				10 GRAY H assist (6)
00:23	24 CORBETT J turnover bad pass (1)			4 POPE B steal (2)
00:18				4 POPE B 2pt FG from turnover in the paint, layup missed
00:18				12 TAIT-JONES A offensive rebound (5)
00:18		76-75	1	12 TAIT-JONES A2pt FG from turnover second chance in the paint, layup made (17)
00:18	Timeout 30 Sec			
00:17	2 JEAN-CHARLES D turnover bad pass (1)			35 NWAOKORIE F steal (1)
00:15	, ,,	1		35 NWAOKORIE F turnover travel (2)
00:15	1 CARDET W foul drawn (6)			10 GRAY H foul personal (4 - 10)
00:15	1 CARDET W free throw fast break 1 - 2 missed			. , ,
00:15	offensive dead ball rebound (5)			



Official Basketball PlaybyPlay-Second Half **UC San Diego at Chicago State**

Game Duration: 1:59 03/23/24 Ocean Center, Daytona Beach, FL 2024 Ro CBI Round 1 Game 2

Officials:

Game Time: 3:30 PM

Game Time	CHIC	Score	Diff	UCSD				
00:15				Timeout 60 Sec				
00:15	1 CARDET W free throw fast break 2 - 2 made (30)	77-75	2					
00:00				4 POPE B 3pt FG, jump shot missed				
00:00				12 TAIT-JONES A offensive rebound (6)				
	END OF GAME							
	CHIC 77-75 UCSD							



Official Basketball Box Score - Second Half UC San Diego at Chicago State

03/23/24 Ocean Center, Daytona Beach, FL 2024 Ro CBI Round 1 Game 2 Game Time: 3:30 PM Game Duration: 1:59

Officials:

UC San Diego - 37

				FG	3P	FT	Re	bou	ınds	Fo	uls	тр	۸6	то	ет	Blo	cks	+/-
NO.	Name		Min	M-A	M-A	M-A	OR	DR	TOT	PF	FD	IF	2	2	5	BS	BA	+/-
12	Aniwaniwa Tait-Jones	F	16:26	3-5	0-0	1-3	2	2	4	1	5	7	1	1	0	0	1	-7
33	J'Raan Brooks	F	07:30	1-1	0-0	0-1	0	0	0	0	1	2	0	1	0	0	0	-10
35	Francis Nwaokorie	F	17:07	1-3	1-1	2-4	2	2	4	1	2	5	1	1	1	0	1	4
4	Bryce Pope	G :	20:00	4-11	2-6	0-0	0	2	2	0	0	10	3	3	2	1	1	-2
10	Hayden Gray	G	15:29	1-1	0-0	0-0	1	3	4	4	0	2	3	0	1	0	0	-2
13	Tyler McGhie		17:03	3-7	2-4	1-1	0	3	3	2	1	9	0	0	0	0	0	4
25	Emmanuel Tshimanga	(06:20	1-1	0-0	0-2	0	1	1	1	2	2	0	0	0	0	0	3
0	Camden McCormick		00:05	0-0	0-0	0-0	0	0	0	1	0	0	0	0	0	0	0	0
Team			2	0	2			0		0								
Tota	als			14-29	5-11	4-11	7	13	20	10	11	37	8	6	4	1	3	-2

Shooting By Period						
2 nd FG%	14-29	48.3%				
3PT%	5-11	45.5%				
FT%	4-11	36.4%				
GMFG%	14-29	48.3%				
3PT%	5-11	45.5%				
FT%	4-11	36.4%				

Dead Ball Rebounds: 3, 0

Technical Fouls: NONE

Chicago State - 39

	<u>.90 0 00</u>			FG	3P	FT	Re	bοι	ınds	Fo	uls	TD	40	то	СТ	Blo	cks	.,
NO.	Name		Min	M-A	M-A	M-A	OR	DR	TOT	PF	FD	IP	AS	10	31	BS	ВА	+/-
15	Noble Crawford	F	14:36	2-4	2-4	2-4	0	3	3	2	3	8	1	2	2	1	1	2
22	Cameron Jernigan	F	11:56	0-0	0-0	0-0	2	4	6	2	0	0	0	0	2	2	0	13
1	Wesley Cardet	G	20:00	5-12	1-5	5-6	0	0	0	0	5	16	3	0	0	0	0	2
12	Brent Davis	G	08:11	1-3	1-2	0-0	0	0	0	2	0	3	1	0	0	0	0	5
24	Jahsean Corbett	G	20:00	4-7	2-3	0-0	1	4	5	2	0	10	1	1	0	0	0	2
2	Deshawn Jean-Charles		13:16	0-3	0-1	0-0	1	1	2	1	1	0	1	1	0	0	0	-1
10	A.J. Neal		10:59	0-0	0-0	2-2	0	0	0	1	1	2	0	0	1	0	0	-11
0	Greg Spate		01:03	0-0	0-0	0-0	0	0	0	1	0	0	0	0	0	0	0	-2
Tear	n						0	0	0			0		0				
Tota	als			12-29	6-15	9-12	4	12	16	11	10	39	7	4	5	3	1	2

Shooting By Period							
2 nd FG%	12-29	41.4%					
3PT%	6-15	40.0%					
FT%	9-12	75%					
GMFG%	12-29	41.4%					
3PT%	6-15	40.0%					
FT%	9-12	75.0%					

Dead Ball Rebounds: 3, 0

Technical Fouls: NONE

	UCSD CHIC		
Biggest lead	2 (2 nd 8:00)	9 (2 nd 16:19)	
Best Scoring Run	8 (2 nd 8:00)	8 (2 nd 16:19)	
Lead Changes		3	
Times Tied	2		
Time with Lead	01:26	17:04	

Points from	UCSD	CHIC
Turnovers	5	9
Paint	18	10
Second Chance	4	9
Fast Breaks	7	8
Bench	11	2

Period by Period Scoring						
1st 2nd TOT						
UCSD	38	37	75			
CHIC	38	39	77			

Official Basketball Shot Chart - Final UC San Diego at Chicago State

03/23/24 Ocean Center, Daytona Beach, FL 2024 Ro CBI Round 1 Game 2

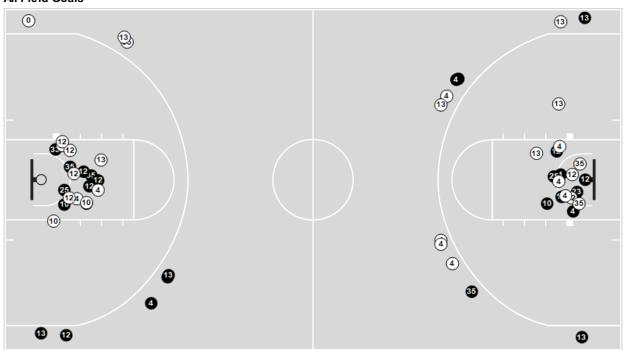
Officials:

Game Time: 3:30 PM

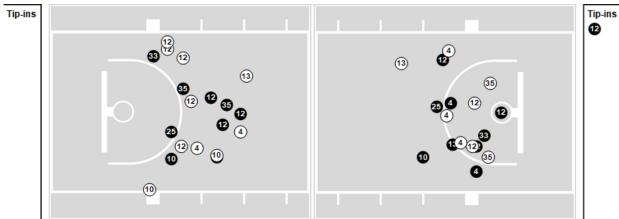
Game Duration: 1:59

Players => All ; FG Types => All ; Results => All ; **UC San Diego**

All Field Goals



Shots in the Paint



N Missed

Made

UC San Diego	M/A	%
Field Goals	28/56	50
2 Points	18/37	49
3 Points	10/19	53
Free Throws	9/18	50

UC San Diego	M/A	%
Points in the Paint	36 (18/35)	51
Fast Break Points	7 (3/4)	75
Second Chance Points	6 (3/10)	30
Effective FG%	59	

N - Player Number





Official Basketball Shot Chart - Final UC San Diego at Chicago State

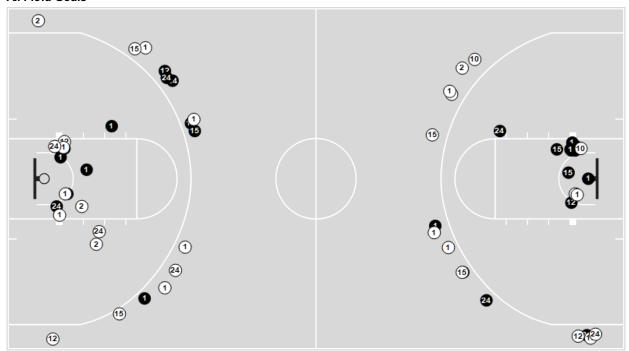
03/23/24 Ocean Center, Daytona Beach, FL 2024 Ro CBI Round 1 Game 2

Game Time: 3:30 PM Game Duration: 1:59

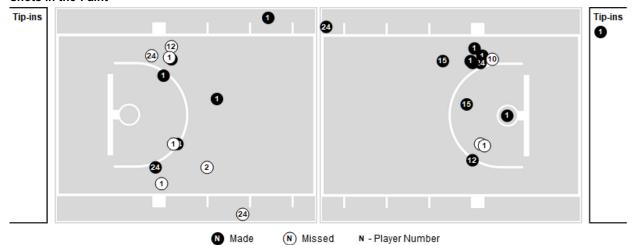
Officials:

Players \Rightarrow All ; FG Types \Rightarrow All ; Results \Rightarrow All ; **Chicago State**

All Field Goals



Shots in the Paint



Chicago State	M/A	%
Field Goals	26/57	46
2 Points	16/27	59
3 Points	10/30	33
Free Throws	15/19	79

Chicago State	M/A	%
Points in the Paint	28 (14/23)	61
Fast Break Points	19 (11/13)	85
Second Chance Points	17 (9/11)	82
Effective FG%	54	

